

Concrete solutions. Always.

22sr

EUROCOMACH





SHORT RADIUS

With its enlarged undercarriage, the rear extension is cut to a minimum (300 mm), meaning that it can also operate in very limited spaces.

LIKE THE BIG ONES BUT SMALLER.

DIMENSIONS

With its extendible undercarriage from 990 to 1,300 mm, the 22SR is an ultra-compact machine.

The smallest width allows it to operate in narrow spaces while the biggest guarantees even more stability and safety for the operator.







The 22SR can be configured with a protective canopy with four uprights or a cabin.

DESIGNED AROUND THE OPERATOR.




Thanks to the wide entry point (550 mm), the operator can get comfortably in and out of the cabin with the guaranteed accessibility of larger machines.



ACCESSIBILITY

The flat, obstacle-free floor facilitates for the operator and simplifies cabin cleaning.

A NEW LEVEL OF COMFORT.





COMFORT

To minimise vibrations while working and in transit, the cabin is installed on four rubber, antivibration, silent blocks.

EVERY COMMAND IS IN YOUR HANDS.



COMMANDS AND CONTROLS

The 22SR has two travel modes: the first gear with reduced speed and high thrust, the second gear for faster travel speed; all controlled by a handy button on the dozer blade lever.

The travel can be controlled by the integrated movement levers and pedals.

The automatic two-speed gearbox intervenes when the excavator requires greater thrust: the shift from second to first gear occurs automatically when the work pressure increases (e.g. When steering on very muddy ground or when pushing with the blade). The system switches back to second gear when work conditions allows it again.





STRAIGHT TRAVEL

If travel and service commands are given together, the hydraulic system with variable rate pump guarantees fluid movements and straight travel of the machine at the same time.

AN EXCELLENT OVERVIEW OF THE WORKSITE.



VISIBILITY

The specific design of the bodywork and protective structure guarantee to the operator an extra-wide field of vision which allows him to easily control the overall size of the rear part of the track.

The seat is not only comfortable but also provides more leg space thanks to the new cabin, so the operator is free to work unhindered with an excellent overview of the worksite.



The side sliding window and liftable front windscreen (with gas springs) guarantee maximum visibility to the operator. The lower part of the windscreen slides into the frame of the upper section. Both sections, therefore, are lifted and placed on the roof, allowing the operator to increase the ventilation and visibility of the machine.





WORK LIGHTS



A powerful LED spotlight installed on the boom increases visibility when working in poor lightning conditions.

POWERFUL, HIGH-PERFORMANCE, SUPERIOR CATEGORY.

EFFICIENCY AND CONSUMPTION

The KUBOTA D1105 (1.100 cc) combustion engine produces 15.4 kW of power. The engine is installed in a handy position for maintenance work and complies with European Stage V emission standards, allowing the machine to achieve a high operating level whilst increasing the efficiency and cutting consumption.

The long intervals between scheduled maintenance work contribute towards economic efficiency, cutting the costs of machine downtime. All the access points for daily checks and regular maintenance work can be easily accessed and are concentrated in specific areas.





SAFETY

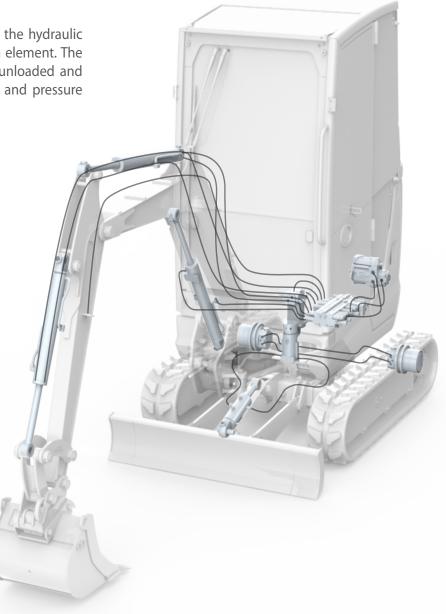
Machine safety means operator's peace of mind: the joystick control sensors prevent accidental machine commands being given while the excavator starter system does not allow ignition when the command control is active.

The safety belts, the cabin and roll-bar structure, FOP level 1 and TOPS certificated, provide all the safety required in the cabin in the event of an accident.

LOAD-SENSING HYDRAULIC SYSTEM.

The 22SR is fitted with a Load Sensing system thanks to which the LS pump only feeds the flow rate requested by the system while the Flow Sharing distributor allows multiple movements to be carried out at the same time, even when the flow rate request exceeds the pump's maximum flow rate.

The pressure compensators on each section of the hydraulic system guarantee an optimal flow rate on each element. The machine offers high speed movements when unloaded and high pressure when working via the flow rate and pressure regulators.





SAVINGS

Thanks to a suitable power distribution, the Load Sensing system allows for up to 15% fuel savings.

MAINTENANCE HAS NEVER BEEN SO EASY.

The fast and handy cabin tilting mechanism provides easy access to the distributor and main components of the hydraulic system: a few steps for a significant added value.

The cabin can be lifted up by simply opening the front hood and removing the two fastening screws.







INTEGRATED TANK

The diesel tank is conveniently integrated into the rear hood of the machine.


The large diesel tank, integrated into the rear bonnet, provides easy access and state of the art standard maintenance above that for this category.


Opening the bonnet provides quick access to all the combustion engine filters (diesel, oil and air) as well allow the diesel and motor oil to be topped up.



The side bonnet can be opened allowing the radiators and hydraulic oil filter to be inspected and cleaned.









ACCESSIBILITY

Common or dedicated access makes all servicing operations simple and quick.

SPACE AT YOUR DISPOSAL.

In both layouts, with either roll-bar or cabin, the 22SR is fitted with a spacious and handy rear glove box, ideal for storing the machine documentation and the regular maintenance kit.

In the layout with the cabin, the machine can be fitted with an air-conditioning system to allow the operator to work in comfort even when it is very hot outside. The system is fitted in the rear cabin compartment which makes it easy to access and does not interfere with the comfort of the cabin.









HEATING AND COOLING SYSTEM

The air vents are laid out so they provide rapid and even cooling.

DEVELOPED TO OFFER THE BEST PERFORMANCE.

In the standard layout, the arm provides the 22SR with exceptional performance levels: an excavation depth of 2,560 mm and a reach of 2,760 mm with the optional arm.



TRANSPORT ACCESSIBLE TO EVERYONE.





TRANSPORTATION

The machine has four anchoring points on the tower frame which allow it to be safely transported.


EUROCOMACH CONFIGURATION SUPPORT (ECS): ENDLESS CUSTOMISATION POSSIBILITIES.

We offer a complete customisation service, offering our customers the right machine for their needs. Some of our most requested services:

- Costumized paintwork
- Configuration of additional auxiliary lines
- Numerous assortment of additional equipment
- Various types of tracks



EUROCOMACH GEO-SERVICE.



22SR	
ENGINE	
Diesel motor, 3 cylinders, 1,105 cc capacity, water cooled	•
Electric pre-warming	•
Dry air filter with discharge valve and indication of filter blockage	•
Double air filter cartridge	•
Engine oil cartridge filter	•
Cartridge fuel filter	•
Fuel filter with transparent water separation tray	•
Fuel tank discharge hatch	•
Auxiliary cooling liquid expansion tray	•
CANOPY	
Rollbar 4 uprights ROPS - TOPS - FOPS (Level 1)	•
Adjustable mechanical suspension seat	•
Adjustable pneumatic suspension seat	0
Seat belt	•
Wrist supports	•
Footrests	•
Rubber comfort foot board	•
Driver's seat platform assembled on 4 elastic supports for cushioning vibrations	•
Warning light for hydraulic filter and blockage of air engine intake filter	•
Water temperature and fuel level indicators	•
Hour meter	•
Acoustic warning for water temperature	•
Horn	•
Unipolar 12 Volt power socket	•

Glove box

22SR	
INTERFACE	
Cabin ROPS - TOPS - FOPS (Level 1)	0
Adjustable mechanical suspension seat	•
Adjustable pneumatic suspension seat	0
Seat belt	•
Wrist supports	•
Footrests	•
Rubber comfort foot board	•
Driver's seat platform assembled on 4 elastic supports for cushioning vibrations	•
Heating system with speed adjustment	•
Right sliding side window	•
Windscreen with aided opening system (gas springs)	•
Roll-up sunshade	•
Courtesy light	•
Warning light for hydraulic filter and blockage of air engine intake filter	•
Water temperature and fuel level indicators	•
Hour meter	•
Acoustic warning for water temperature	•
Horn	•
AM/FM USB Radio	0
Unipolar 12 Volt power socket	•
Glove box	•
Front windscreen wipers with washer jet and speed adjustment	•
SAFETY	
Machine blocking device during exit/access to driving seat	•
Motor starter device only with left console raised	•
Non-slip boarding step	•
Boarding and de-boarding handles	•
Emergency water sprinkler	•
Rear view mirror kit	•
Anti-yaw safety valve on first arm, second arm and backfill blade	0
Pressure accumulator that permits the lowering of the arm in case of engine failure	•

HYDRAULIC SYSTEM LS Flow-Sharing hydraulic system with variable flow rate pump ISO hydraulic servo-controls Hydraulic oil intake filter Rotation lock parking brake Parking brake Two speed travel system Automatic shift-down Single/double effect hydraulic system (e.g. demolition or auger) with electric cable Hydraulic set-up for grapple rotor (with cocks on bucket cylinder) Hydraulic set-up for cutting head (with additional pump) AUX 2: Dual acting, low flow rate hydraulic set-up with potentiometer control on left joystick (excludes boom swing) ELECTRICAL SYSTEM Work lights on the lifting arm Additional front canopy/cabin lights Additional rear canopy/cabin lights Oadditional rear canopy/cabin lights Rotating head lamp Battery disconnection switch Sealed connectors (IP67) UNDERCARRIAGE Backfill blade Dozer blade cylinder protective casing Drive motor casing Rotating joint protection casing Personalisation of colour (RAL) 4 anchorage points for lifting Visual indicator of on-board fuel level	22SR	
variable flow rate pump ISO hydraulic servo-controls Hydraulic oil intake filter Rotation lock parking brake Parking brake Two speed travel system Automatic shift-down Single/double effect hydraulic system (e.g. demolition or auger) with electric cable Hydraulic set-up for grapple rotor (with cocks on bucket cylinder) Hydraulic set-up for cutting head (with additional pump) AUX 2: Dual acting, low flow rate hydraulic set-up with potentiometer control on left joystick (excludes boom swing) ELECTRICAL SYSTEM Work lights on the lifting arm Additional front canopy/cabin lights Additional rear canopy/cabin lights O Rotating head lamp Battery disconnection switch Sealed connectors (IP67) UNDERCARRIAGE Backfill blade Dozer blade cylinder protective casing Drive motor casing Rotating joint protection casing Rotating joint protection casing Rubber tracks Steel tracks 4 transport anchorage points UTILITY Anti-theft system Geo-service system for localisation and remote diagnostics Second 1,450 mm excavation arm Personalisation of colour (RAL) 4 anchorage points for lifting	HYDRAULIC SYSTEM	
Hydraulic oil intake filter Rotation lock parking brake Parking brake Two speed travel system Automatic shift-down Single/double effect hydraulic system (e.g. demolition or auger) with electric cable Hydraulic set-up for grapple rotor (with cocks on bucket cylinder) Hydraulic set-up for cutting head (with additional pump) AUX 2: Dual acting, low flow rate hydraulic set-up with potentiometer control on left joystick (excludes boom swing) ELECTRICAL SYSTEM Work lights on the lifting arm Additional front canopy/cabin lights Additional rear canopy/cabin lights Rotating head lamp Battery disconnection switch Sealed connectors (IP67) UNDERCARRIAGE Backfill blade Dozer blade cylinder protective casing Drive motor casing Rotating joint protection casing Rotating joint protection casing Rotating joint protection casing Rotating joint protection casing Tive motor casing Rotating joint protection casing Rotating joint protection casing Parking points UTILITY Anti-theft system Geo-service system for localisation and remote diagnostics Second 1,250 mm excavation arm Personalisation of colour (RAL) 4 anchorage points for lifting		•
Rotation lock parking brake Parking brake Two speed travel system Automatic shift-down Single/double effect hydraulic system (e.g. demolition or auger) with electric cable Hydraulic set-up for grapple rotor (with cocks on bucket cylinder) Hydraulic set-up for cutting head (with additional pump) AUX 2: Dual acting, low flow rate hydraulic set-up with potentiometer control on left joystick (excludes boom swing) ELECTRICAL SYSTEM Work lights on the lifting arm Additional front canopy/cabin lights Additional rear canopy/cabin lights O Rotating head lamp Battery disconnection switch Sealed connectors (IP67) UNDERCARRIAGE Backfill blade Dozer blade cylinder protective casing Drive motor casing Rotating joint protection casing Rotating joint protection casing Rubber tracks Steel tracks 4 transport anchorage points UTILITY Anti-theft system Geo-service system for localisation and remote diagnostics Second 1,250 mm excavation arm Personalisation of colour (RAL) 4 anchorage points for lifting	ISO hydraulic servo-controls	•
Rotation lock parking brake Parking brake Two speed travel system Automatic shift-down Single/double effect hydraulic system (e.g. demolition or auger) with electric cable Hydraulic set-up for grapple rotor (with cocks on bucket cylinder) Hydraulic set-up for cutting head (with additional pump) AUX 2: Dual acting, low flow rate hydraulic set-up with potentiometer control on left joystick (excludes boom swing) ELECTRICAL SYSTEM Work lights on the lifting arm Additional front canopy/cabin lights Additional rear canopy/cabin lights O Rotating head lamp Battery disconnection switch Sealed connectors (IP67) UNDERCARRIAGE Backfill blade Dozer blade cylinder protective casing Drive motor casing Rotating joint protection casing Rotating joint protection casing Rubber tracks Steel tracks 4 transport anchorage points UTILITY Anti-theft system Geo-service system for localisation and remote diagnostics Second 1,250 mm excavation arm Personalisation of colour (RAL) 4 anchorage points for lifting	Hydraulic oil intake filter	•
Two speed travel system Automatic shift-down Single/double effect hydraulic system (e.g. demolition or auger) with electric cable Hydraulic set-up for grapple rotor (with cocks on bucket cylinder) Hydraulic set-up for cutting head (with additional pump) AUX 2: Dual acting, low flow rate hydraulic set-up with potentiometer control on left joystick (excludes boom swing) ELECTRICAL SYSTEM Work lights on the lifting arm Additional front canopy/cabin lights Rotating head lamp Battery disconnection switch Sealed connectors (IP67) UNDERCARRIAGE Backfill blade Dozer blade cylinder protective casing Drive motor casing Rotating joint protection casing Rotating joint protection casing Rubber tracks Steel tracks 4 transport anchorage points UTILITY Anti-theft system Geo-service system for localisation and remote diagnostics Second 1,250 mm excavation arm Personalisation of colour (RAL) 4 anchorage points for lifting	Rotation lock parking brake	•
Automatic shift-down Single/double effect hydraulic system (e.g. demolition or auger) with electric cable Hydraulic set-up for grapple rotor (with cocks on bucket cylinder) Hydraulic set-up for cutting head (with additional pump) AUX 2: Dual acting, low flow rate hydraulic set-up with potentiometer control on left joystick (excludes boom swing) ELECTRICAL SYSTEM Work lights on the lifting arm Additional front canopy/cabin lights Rotating head lamp Battery disconnection switch Sealed connectors (IP67) UNDERCARRIAGE Backfill blade Dozer blade cylinder protective casing Drive motor casing Rotating joint protection casing Rotating joint protection casing Rubber tracks Steel tracks 4 transport anchorage points UTILITY Anti-theft system Geo-service system for localisation and remote diagnostics Second 1,250 mm excavation arm Personalisation of colour (RAL) 4 anchorage points for lifting	Parking brake	•
Single/double effect hydraulic system (e.g. demolition or auger) with electric cable Hydraulic set-up for grapple rotor (with cocks on bucket cylinder) Hydraulic set-up for cutting head (with additional pump) AUX 2: Dual acting, low flow rate hydraulic set-up with potentiometer control on left joystick (excludes boom swing) ELECTRICAL SYSTEM Work lights on the lifting arm Additional front canopy/cabin lights Additional rear canopy/cabin lights Rotating head lamp Battery disconnection switch Sealed connectors (IP67) UNDERCARRIAGE Backfill blade Dozer blade cylinder protective casing Drive motor casing Rotating joint protection casing Rubber tracks Steel tracks 4 transport anchorage points UTILITY Anti-theft system Geo-service system for localisation and remote diagnostics Second 1,250 mm excavation arm Personalisation of colour (RAL) 4 anchorage points for lifting	Two speed travel system	•
demolition or auger) with electric cable Hydraulic set-up for grapple rotor (with cocks on bucket cylinder) Hydraulic set-up for cutting head (with additional pump) AUX 2: Dual acting, low flow rate hydraulic set-up with potentiometer control on left joystick (excludes boom swing) ELECTRICAL SYSTEM Work lights on the lifting arm Additional front canopy/cabin lights Additional rear canopy/cabin lights Rotating head lamp Battery disconnection switch Sealed connectors (IP67) UNDERCARRIAGE Backfill blade Dozer blade cylinder protective casing Drive motor casing Rotating joint protection casing Rubber tracks Steel tracks 4 transport anchorage points UTILITY Anti-theft system Geo-service system for localisation and remote diagnostics Second 1,250 mm excavation arm Personalisation of colour (RAL) 4 anchorage points for lifting	Automatic shift-down	•
bucket cylinder) Hydraulic set-up for cutting head (with additional pump) AUX 2: Dual acting, low flow rate hydraulic set-up with potentiometer control on left joystick (excludes boom swing) ELECTRICAL SYSTEM Work lights on the lifting arm Additional front canopy/cabin lights Additional rear canopy/cabin lights Rotating head lamp Battery disconnection switch Sealed connectors (IP67) UNDERCARRIAGE Backfill blade Dozer blade cylinder protective casing Drive motor casing Rotating joint protection casing Rubber tracks Steel tracks 4 transport anchorage points UTILITY Anti-theft system Geo-service system for localisation and remote diagnostics Second 1,250 mm excavation arm Personalisation of colour (RAL) 4 anchorage points for lifting		•
additional pump) AUX 2: Dual acting, low flow rate hydraulic setup with potentiometer control on left joystick (excludes boom swing) ELECTRICAL SYSTEM Work lights on the lifting arm Additional front canopy/cabin lights Additional rear canopy/cabin lights Rotating head lamp Battery disconnection switch Sealed connectors (IP67) UNDERCARRIAGE Backfill blade Dozer blade cylinder protective casing Drive motor casing Rotating joint protection casing Rotating joint protection casing Rubber tracks Steel tracks 4 transport anchorage points UTILITY Anti-theft system Geo-service system for localisation and remote diagnostics Second 1,250 mm excavation arm Personalisation of colour (RAL) 4 anchorage points for lifting		0
up with potentiometer control on left joystick (excludes boom swing) ELECTRICAL SYSTEM Work lights on the lifting arm Additional front canopy/cabin lights Additional rear canopy/cabin lights Rotating head lamp Battery disconnection switch Sealed connectors (IP67) UNDERCARRIAGE Backfill blade Dozer blade cylinder protective casing Drive motor casing Rotating joint protection casing Rubber tracks Steel tracks 4 transport anchorage points UTILITY Anti-theft system Geo-service system for localisation and remote diagnostics Second 1,250 mm excavation arm Personalisation of colour (RAL) 4 anchorage points for lifting		0
Work lights on the lifting arm Additional front canopy/cabin lights O Additional rear canopy/cabin lights O Rotating head lamp O Battery disconnection switch Sealed connectors (IP67) UNDERCARRIAGE Backfill blade Dozer blade cylinder protective casing Drive motor casing Rotating joint protection casing Rubber tracks Steel tracks Steel tracks O 4 transport anchorage points UTILITY Anti-theft system Geo-service system for localisation and remote diagnostics Second 1,250 mm excavation arm Personalisation of colour (RAL) 4 anchorage points for lifting	up with potentiometer control on left joystick	0
Additional front canopy/cabin lights Additional rear canopy/cabin lights Rotating head lamp Battery disconnection switch Sealed connectors (IP67) UNDERCARRIAGE Backfill blade Dozer blade cylinder protective casing Drive motor casing Rotating joint protection casing Rubber tracks Steel tracks 4 transport anchorage points UTILITY Anti-theft system Geo-service system for localisation and remote diagnostics Second 1,250 mm excavation arm Personalisation of colour (RAL) 4 anchorage points for lifting	ELECTRICAL SYSTEM	
Additional rear canopy/cabin lights Rotating head lamp Battery disconnection switch Sealed connectors (IP67) UNDERCARRIAGE Backfill blade Dozer blade cylinder protective casing Drive motor casing Rotating joint protection casing Rubber tracks Steel tracks 4 transport anchorage points UTILITY Anti-theft system Geo-service system for localisation and remote diagnostics Second 1,250 mm excavation arm Personalisation of colour (RAL) 4 anchorage points for lifting	Work lights on the lifting arm	•
Rotating head lamp Battery disconnection switch Sealed connectors (IP67) UNDERCARRIAGE Backfill blade Dozer blade cylinder protective casing Drive motor casing Rotating joint protection casing Rubber tracks Steel tracks 4 transport anchorage points UTILITY Anti-theft system Geo-service system for localisation and remote diagnostics Second 1,250 mm excavation arm Second 1,450 mm excavation arm Personalisation of colour (RAL) 4 anchorage points for lifting	Additional front canopy/cabin lights	
Battery disconnection switch Sealed connectors (IP67) UNDERCARRIAGE Backfill blade Dozer blade cylinder protective casing Drive motor casing Rotating joint protection casing Rubber tracks Steel tracks 4 transport anchorage points UTILITY Anti-theft system Geo-service system for localisation and remote diagnostics Second 1,250 mm excavation arm Second 1,450 mm excavation arm Personalisation of colour (RAL) 4 anchorage points for lifting	Additional rear canopy/cabin lights	
Sealed connectors (IP67) UNDERCARRIAGE Backfill blade Dozer blade cylinder protective casing Drive motor casing Rotating joint protection casing Rubber tracks Steel tracks 4 transport anchorage points UTILITY Anti-theft system Geo-service system for localisation and remote diagnostics Second 1,250 mm excavation arm Second 1,450 mm excavation arm Personalisation of colour (RAL) 4 anchorage points for lifting		0
UNDERCARRIAGE Backfill blade Dozer blade cylinder protective casing Drive motor casing Rotating joint protection casing Rubber tracks Steel tracks 4 transport anchorage points UTILITY Anti-theft system Geo-service system for localisation and remote diagnostics Second 1,250 mm excavation arm Second 1,450 mm excavation arm Personalisation of colour (RAL) 4 anchorage points for lifting		•
Backfill blade Dozer blade cylinder protective casing Drive motor casing Rotating joint protection casing Rubber tracks Steel tracks 4 transport anchorage points UTILITY Anti-theft system Geo-service system for localisation and remote diagnostics Second 1,250 mm excavation arm Personalisation of colour (RAL) 4 anchorage points for lifting		·
Dozer blade cylinder protective casing Drive motor casing Rotating joint protection casing Rubber tracks Steel tracks 4 transport anchorage points UTILITY Anti-theft system Geo-service system for localisation and remote diagnostics Second 1,250 mm excavation arm Second 1,450 mm excavation arm Personalisation of colour (RAL) 4 anchorage points for lifting		
Drive motor casing Rotating joint protection casing Rubber tracks Steel tracks 4 transport anchorage points UTILITY Anti-theft system Geo-service system for localisation and remote diagnostics Second 1,250 mm excavation arm Second 1,450 mm excavation arm Personalisation of colour (RAL) 4 anchorage points for lifting		•
Rotating joint protection casing Rubber tracks Steel tracks 4 transport anchorage points UTILITY Anti-theft system Geo-service system for localisation and remote diagnostics Second 1,250 mm excavation arm Second 1,450 mm excavation arm Personalisation of colour (RAL) 4 anchorage points for lifting		•
Rubber tracks Steel tracks 4 transport anchorage points UTILITY Anti-theft system Geo-service system for localisation and remote diagnostics Second 1,250 mm excavation arm Second 1,450 mm excavation arm Personalisation of colour (RAL) 4 anchorage points for lifting		•
Steel tracks 4 transport anchorage points UTILITY Anti-theft system Geo-service system for localisation and remote diagnostics Second 1,250 mm excavation arm Second 1,450 mm excavation arm Personalisation of colour (RAL) 4 anchorage points for lifting		•
4 transport anchorage points UTILITY Anti-theft system Geo-service system for localisation and remote diagnostics Second 1,250 mm excavation arm Second 1,450 mm excavation arm Personalisation of colour (RAL) 4 anchorage points for lifting		0
UTILITY Anti-theft system Geo-service system for localisation and remote diagnostics Second 1,250 mm excavation arm Second 1,450 mm excavation arm Personalisation of colour (RAL) 4 anchorage points for lifting		•
Anti-theft system Geo-service system for localisation and remote diagnostics Second 1,250 mm excavation arm Second 1,450 mm excavation arm Personalisation of colour (RAL) 4 anchorage points for lifting		
Geo-service system for localisation and remote diagnostics Second 1,250 mm excavation arm Second 1,450 mm excavation arm Personalisation of colour (RAL) 4 anchorage points for lifting		0
Second 1,250 mm excavation arm Second 1,450 mm excavation arm Personalisation of colour (RAL) 4 anchorage points for lifting		0
Second 1,450 mm excavation arm Personalisation of colour (RAL) 4 anchorage points for lifting		
Personalisation of colour (RAL) 4 anchorage points for lifting		0
4 anchorage points for lifting		
		•
visual indicator of off-board fuer level		•
Lifting cylinder protection casing		•

STANDARD EQUIPMENT
OPTIONAL EQUIPMENT
NOT AVAILABLE

OPTIONAL EQUIPMENT SELECTION.



Certified and approved lifting hook and shut-off valves with CE certification for material handling equipment



Front and/or rear LED work lights



Plexiglass front cabin sunshade



Costimized paintwork



Hydraulic system for cutting head with additional pump Air conditioning system (20 l/min)



TECHNICAL SPECIFICATIONS

kg	2.090		
kg	2.190		
km/h	1st: 0 ÷ 2,6 / 2nd: 0 ÷ 4,0		
rpm	10,5		
KL	JBOTA D1105 - STAGE 5		
kW - HP	15,4 - 20,9		
СС	1.105		
No.	3		
	Liquid		
l/h	3		
V (A)	12 (40)		
V (Ah)	12 (62)		
1 LS va	riable pump + 1 gear pump		
СС	25 + 4,95		
l/min	52 + 10,3		
bar	240		
lt/min	50		
(bar)	(200)		
mm	2.560 (2.760)		
mm	2.650 (2.760)		
daN	1.600		
daN	1.000		
daN	2.200		
kg/cm ²	0,34 (0,35)		
<u> </u>	60% - 30°		
mm	990 - 1,300		
mm	2.395		
	950		
	1.250 (1.450)		
	230		
	3		
	-		
litres	20		
	16		
	25		
	4		
	4,4		
	1/1		
	2 servo-assisted		
	2 servo-assisted joysticks		
~	2 servo-assisted levers		
	servo-assisted levers		
	sei vo-assisted iever		
electroproportional switch on right joystic			
	kg km/h rpm KU kW-HP cc No. I/h V (A) V (Ah) 1 LS va cc I/min bar It/min (bar) mm mm daN daN daN daN daN kg/cm² mm		

LIFTING CAPACITY

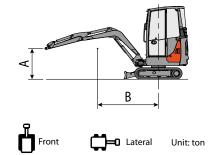
Lifting capacity is based on the ISO 10567 norm and does not exceed more than 75% of the static tipping load or 87% of the hydraulic lifting capacity of the machine.

Reach refers to the centre of rotation.

* Indicates the limits of the hydraulic load.

0 m refers to the level of the ground level.

For machines equipped with cab, rubber tracks, no bucket and no quick-release coupling.



Raised boom, Standard Boom (1.250 mm)

		B (m)								
A (ma)	1.0		1.0 2.0 3.0			MAX				
A (m)	ů		ů		ů		ů		MAX	
3.0							*0,40	*0,40	2,80	
2.0					*0,37	0,36	0,33	0,28	3,50	
1.0			*0,76	0,70	0,41	0,35	0,29	0,26	3,80	
0			0,70	0,57	0,39	0,33	0,31	0,26	3,60	
-1.0	2,79	1,91	0,70	0,57	0,39	0,33	0,37	0,31	3,10	

Lowered boom, Standard Boom (1.250 mm)

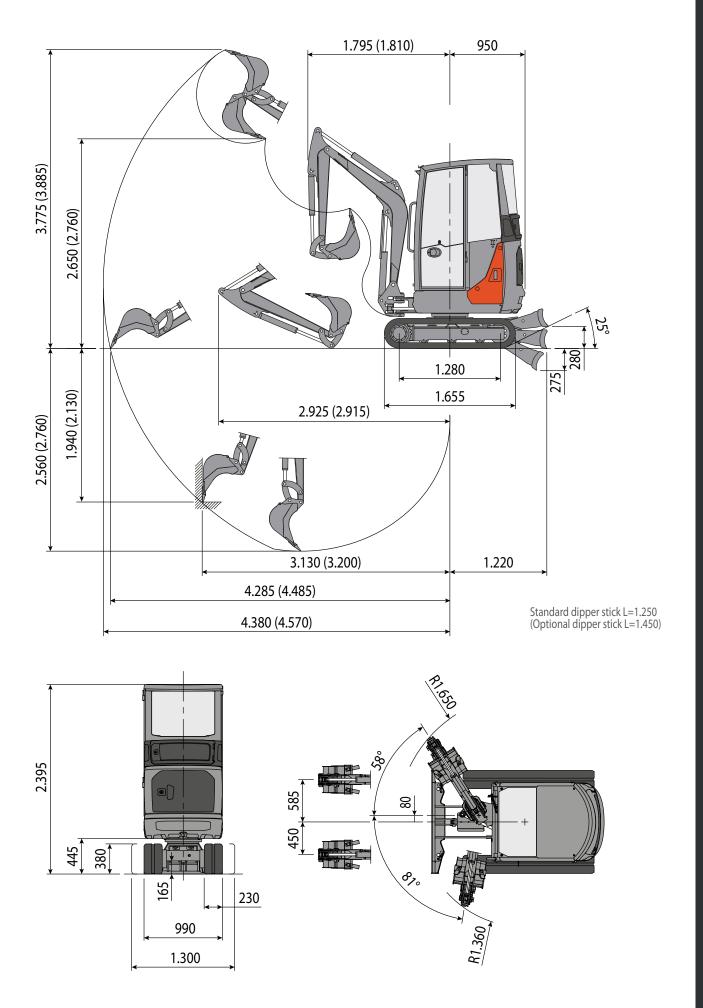
	B (m)								
A ()	1.0 2.0		1.0 2.0 3.0		.0	MAX			
A (m)	ů	₽	ů		ů		ů		MAX
3.0							*0,40	*0,40	2,80
2.0					*0,37	0,36	*0,39	0,28	3,50
1.0			*0,76	0,70	*0,48	0,35	*0,42	0,26	3,80
0			*1,02	0,57	*0,56	0,33	*0,44	0,26	3,60
-1.0		1,91	*0,94	0,57	*0,52	0,33	*0,47	0,31	3,10

Raised boom, Optional Boom (1.450 mm)

naisca scom, optio									
	B (m)								
Λ (πο)	1	.0	2	.0	3	.0		MAX	
A (m)	Ğ		Ů		ů		ů		MAX
3.0					*0,33	*0,33	*0,36	0,34	3,10
2.0					*0,33	*0,33	0,30	0,26	3,70
1.0			*0,70	0,70	0,41	0,35	0,27	0,23	3,90
0			0,70	0,57	0,39	0,32	0,28	0,23	3,80
-1.0	2,74	1,87	0,69	0,56	0,38	0,32	0,32	0,27	3,40
-2.0			*0,59	0,58			*0,43	*0,43	2,30

Lowered boom, Optional Boom (1.450 mm)

Lowered boom, opt	ional boom	(11.730 111111)							
	B (m)								
A ()	1	.0	2.	.0	3	.0		MAX	
A (m)	ů		ů		ů		ů		MAX
3.0					*0,33	*0,33	*0,36	0,34	3,10
2.0					*0,33	*0,33	*0,36	0,26	3,70
1.0			*0,70	0,70	*0,44	0,35	*0,39	0,23	3,90
0			*0,98	0,57	*0,53	0,32	*0,40	0,23	3,80
-1.0		1,87	*0,97	0,56	*0,54	0,32	*0,42	0,27	3,40
-2.0			*0,59	0,58			*0,43	*0,43	2,30

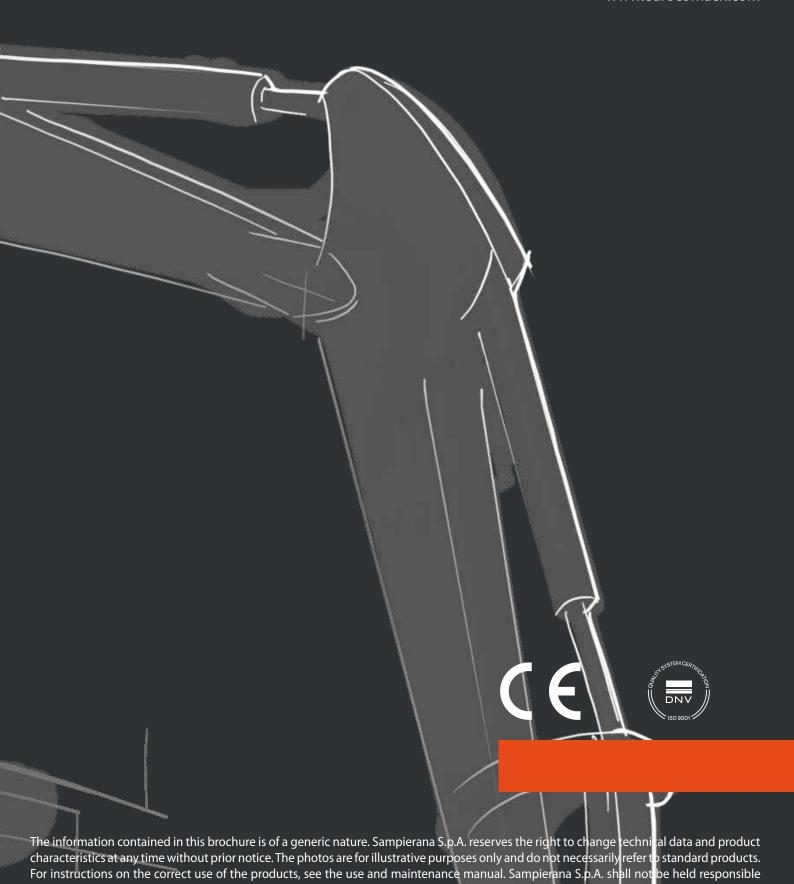




Sampierana S.p.A.

Via Leonardo da Vinci, 40 47021 S. Piero in Bagno (FC) - ITALY Tel +39 0543 904211

www.eurocomach.com



for any damage to people and/or property, if the instructions contained in the use and maintenance manual are not complied with.